2023-2024 i-Ready Results: Mid-Year, January Assessment

Presented to the Green Township Board of Education Dr. Jennifer Cenatiempo 2-21-24

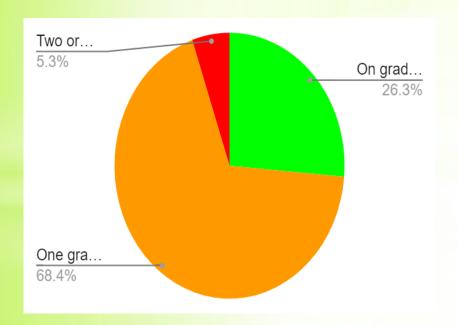
Vision

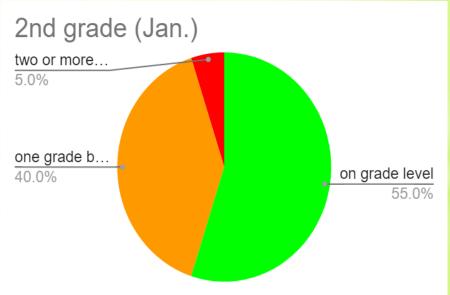
*Empower students and staff to embrace their individual strengths in a safe, supportive environment that fosters a love of learning while pursuing their full potential.

Mission

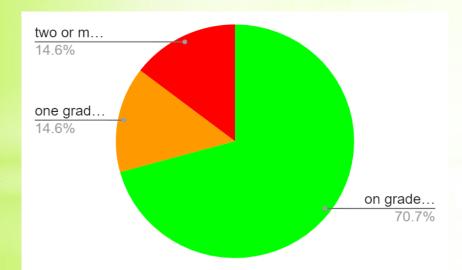
*Green Township School District educates every student to become a confident and caring life-long learner who communicates effectively and contributes positively to the evolving needs of society. The district, in partnership with the community, promotes academic excellence and equitable opportunities for all students.

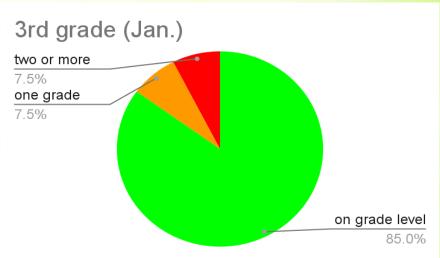
Language Arts - 2nd Grade 26.3% to 55% Proficient



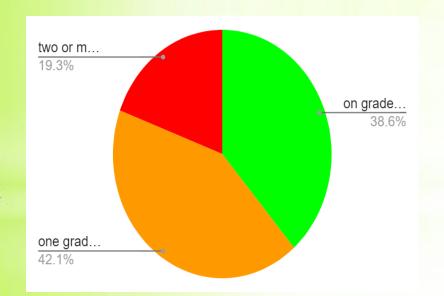


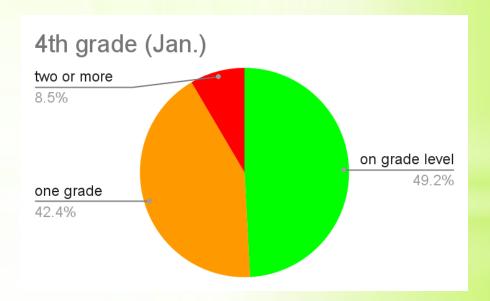
Language Arts - 3rd Grade 70.7% Proficient to 85% Proficient





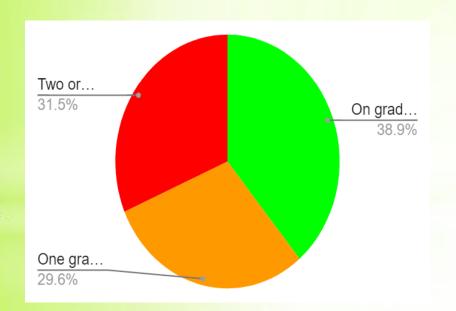
Language Arts - 4th Grade 38.6% Proficient to 49.2% Proficient

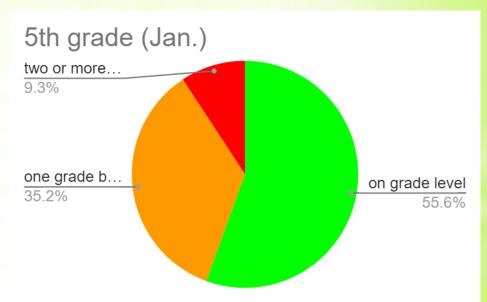




	Did Not Meet Expectations	Partially Met Expectations	Approached Expectations	Met Expectations	Exceeded Expectation	Pass percentage
NJ 3 ELA	21%	15%	22%	37%	5%	42%
Green 3 ELA	12.7%%	14.5%%	18.2%%	50.9%%	3.6%%	54.5%

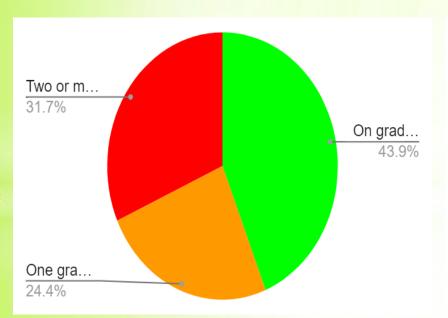
Language Arts - 5th Grade 38.9% Proficient to 55.6% Proficient

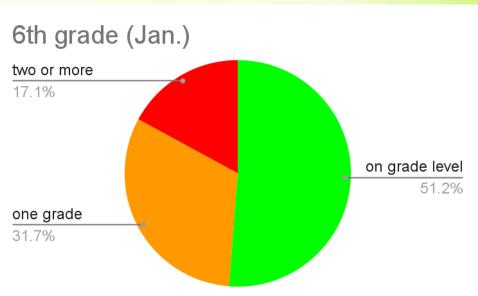




	Did Not Meet Expectations	Partially Met Expectations	Approached Expectations	Met Expectations	Exceeded Expectation	Pass percentage
NJ 4 ELA	13%	15%	21%	37%	15%	52%
Green 4 ELA	0%	6.10%	26.50%	42.90%	24.50%	67.4%

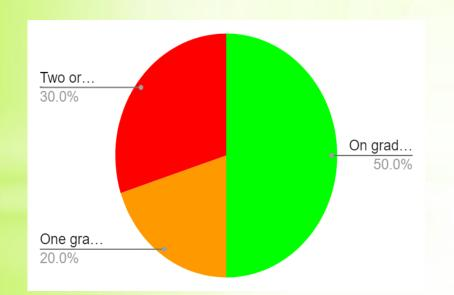
Language Arts - 6th Grade 43.9% Proficient to 51.2% Proficient

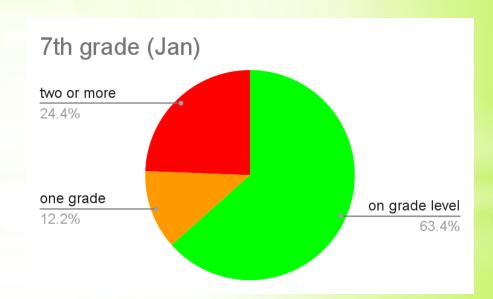




	Did Not Meet Expectations	Partially Met Expectations	Approached Expectations	Met Expectations	Exceeded Expectation	Pass percentage
NJ 5 ELA	12%	14%	20%	43%	10%	53%
Green 5 ELA	5.40%	2.70%	24.30%	35.10%	32.40%	67.50%

Language Arts - 7th Grade 50% Proficient to 63.4% Proficient

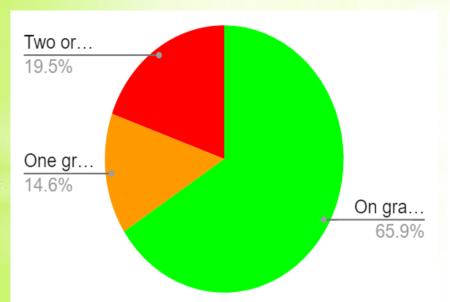


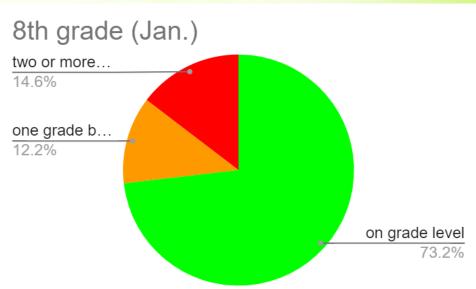


	Did Not Meet Expectations	Partially Met Expectations	Approached Expectations	Met Expectations	Exceeded Expectation	Pass percentage
NJ 6 ELA	12%	14%	25%	38%	11%	49%
Green 6 ELA	10%	5%	10%	52.50%	22.50%	75%

Language Arts - 8th Grade

65.9% Proficient to 73.2% Proficient

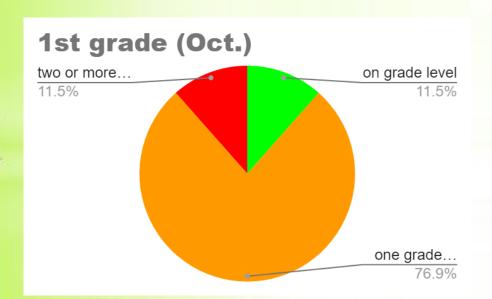


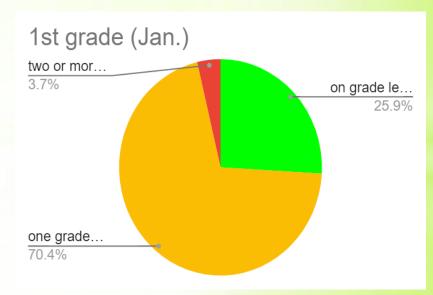


	Did Not Meet Expectations	Partially Met Expectations	Approached Expectations	Met Expectations	Exceeded Expectation	Pass percentage
NJ 7 ELA	12%	13%	20%	33%	23%	56%
Green 7 ELA	2.60%	0%	7.70%	33.30%	56.40%	89.4%

Mathematics - 1st Grade

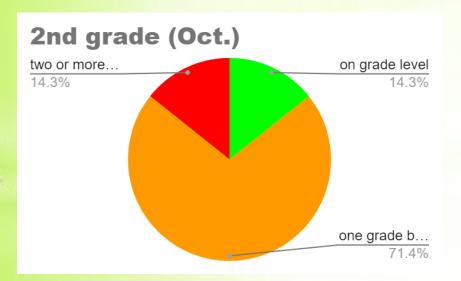
11.5% Proficient to 25.9% Proficient

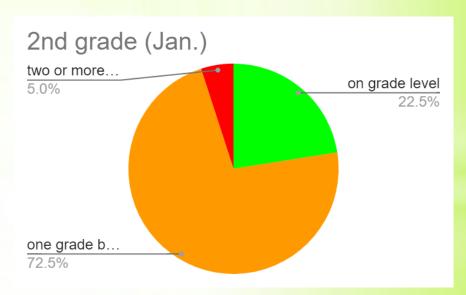




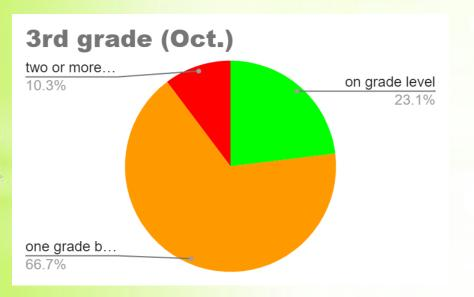
Mathematics - 2nd Grade

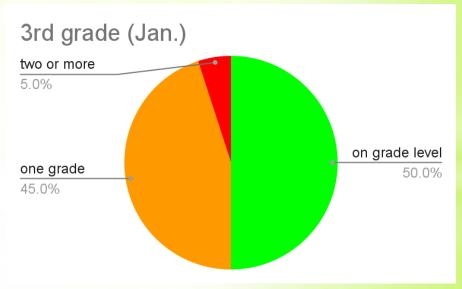
14.3% Proficient to 22.5% Proficient



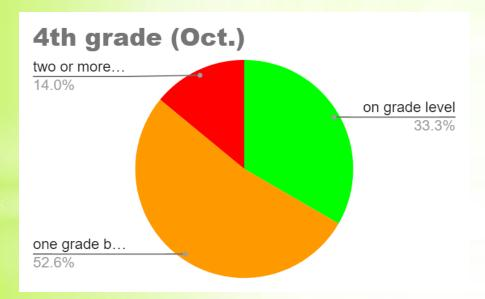


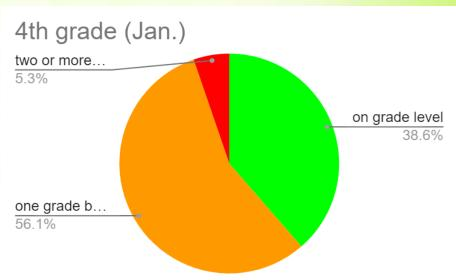
Mathematics - 3rd Grade 23.1% Proficient to 50% Proficient





Mathematics - 4th Grade 33.3% Proficient to 38.6% Proficient

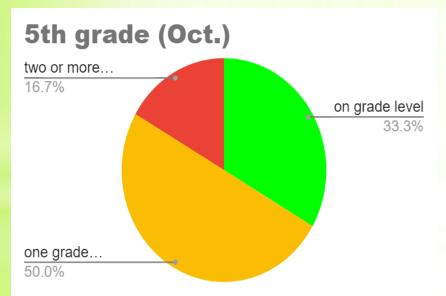


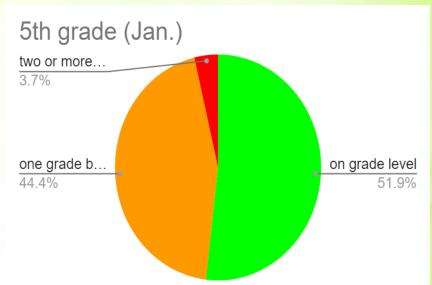


	Did Not Meet	Partially Met	Approached	Met	Exceeded	
	Expectations	Expectations	Expectations	Expectations	Expectations	Pass Percentage
NJ 3 Math	13%	17%	25%	34%	12%	46%
Green 3 Math	1.80%	9.10%	34.50%	36.40%	18.20%	54.60%

Mathematics - 5th Grade

33.3% Proficient to 51.9% Proficient

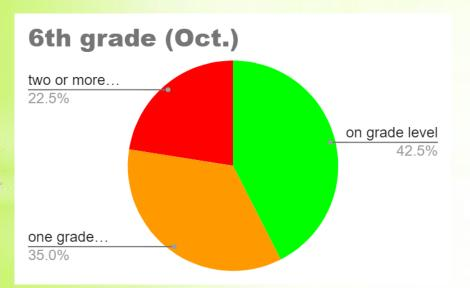


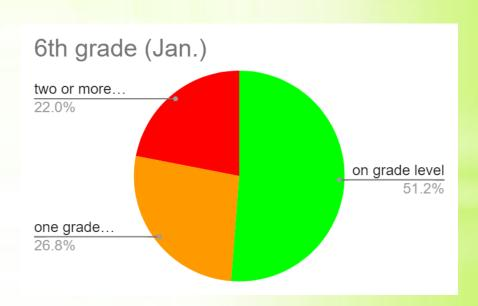


	Did Not Meet	Partially Met	Approached	Met	Exceeded	
	Expectations	Expectations	Expectations	Expectations	Expectations	Pass Percentage
NJ 4 Math	13%	18%	25%	37%	7%	44%
Green 4 Math	2%	16.30%	32.70%	48.90%	0%	48.9%

Mathematics - 6th Grade

42.5% Proficient to 51.2% Proficient

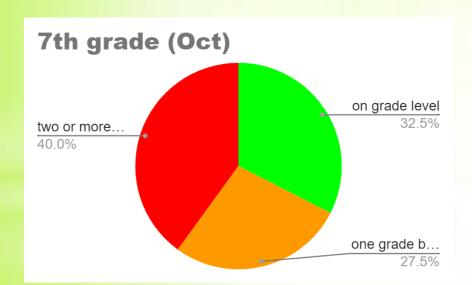


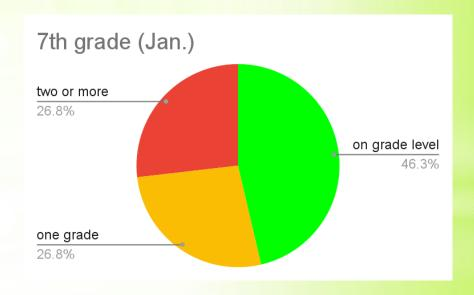


	Did Not Meet	Partially Met	Approached	Met	Exceeded	
	Expectations	Expectations	Expectations	Expectations	Expectations	Pass Percentage
NJ 5 Math	13%	21%	25%	31%	9%	40%
Green 5 Math	10.80%	16.20%	18.90%	45.90%	8.10%	54%

Mathematics - 7th Grade

32.5% Proficient to 46.3% Proficient

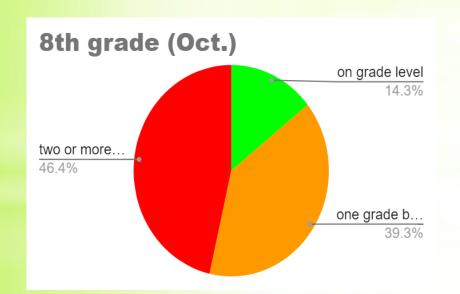


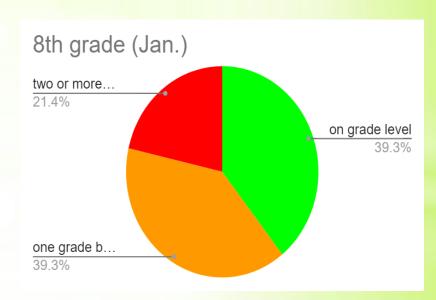


	Did Not Meet Expectations	Partially Met Expectations	Approached Expectations	Met Expectations	Exceeded Expectations	Pass Percentage
NJ 6 Math	14%	23%	28%	28%	7%	35%
Green 6 Math	12.50%	12.50%	20%	35%	20%	55%

Mathematics - 8th Grade

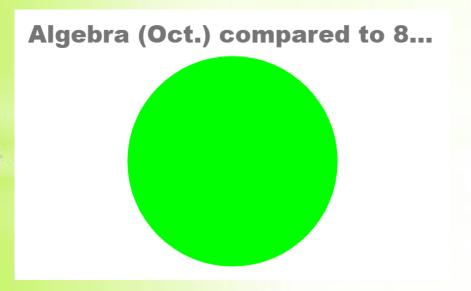
14.3% Proficient to 39.3% Proficient

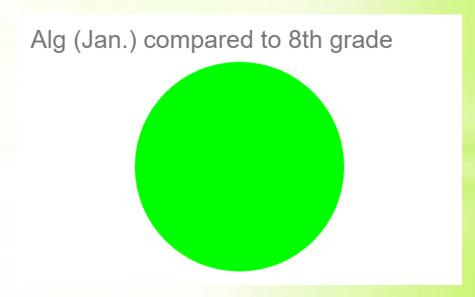




	Did Not Meet	Partially Met	Approached	Met	Exceeded	
	Expectations	Expectations	Expectations	Expectations	Expectations	Pass Percentage
NJ 7 Math	13%	23%	31%	29%	5%	34%
Green 7 Math	2.60%	13.20%	21.10%	47.40%	15.80%	63.2%

Mathematics - Algebra (9th grade class)





*one student showing 9th grade placement

*one student showing 9th grade placement

- *Continue to provide RTI supports and Extended Day Learning to Identified Students in ELA and Math
- *Analyze current math program to determine if the program is meeting the needs of our students
- *Utilize staff meetings and PLC time to analyze data and inform instruction to drive achievement
- *Continue to refine instructional strategies to support all students in reaching grade level standards

